



DECORATIVE REFUSE AND

RECYCLING SOLUTIONS





TIMELESS DESIGNS

Clean, functional waste and recycling containers complement any facility's aesthetic.

HIGH-QUALITY CRAFTSMANSHIP

Durable construction ensures containers stand up to the rigors of everyday commercial use.

THE PERFECT FIT

A variety of shapes, sizes, styles, colors, and waste streams are available to meet your facility's space, design and sustainability needs.





INDOOR

Pages 6-27

- Configure™
- Sustain
- Silhouettes
- Refine
- Elevate[™]
- Classics
- Defenders®
- Impressions[™]

- Half Rounds
- Crowne
- Atrium®
- Round Tops
- Metallic Series
- Eclipse
- Marshal® Classic

OUTDOOR

Pages 28-35

- Configure[™] Outdoor
- Dimension
- Americana™
- Aspen
- Landmark Series®
- Ranger®
- Plaza®
- Glutton®

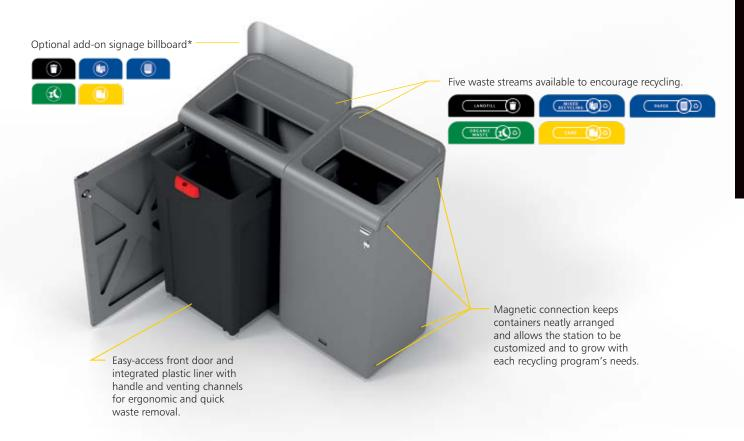
SMOKING MANAGEMENT

Pages 36-39

- Smokers' Pole
- Groundskeeper® Receptacles
- Aladdin Smokers' Station®
- Metropolitan Smokers Station
- Smokers Station® Wall Mount
- Infinity[™] Smoking Management







WASTE STREAM	VOLUME	NO.	*OPTIONAL ADD-ON BILLBOARD SIGNAGE	COLOR	$\begin{array}{c} L\times W\times H\\ WITHOUT\ BILLBOARD \end{array}$	$L \times W \times H$ BILLBOARD ONLY
	15 GAL	\$ 1961614	1961572	BLACK	14.4" × 19.5" × 38.4"	13.9" × 1.7" × 8.4"
LANDELLI	23 GAL	1961621	1961573	BLACK	19.2" × 19.5" × 38.4"	18.7" × 1.7" × 8.4"
LANDFILL	33 GAL	1 961628	1961574	BLACK	24.0" × 19.5" × 38.4"	23.5" × 1.7" × 8.4"
	45 GAL	1961507	1961575	BLACK	28.8" × 19.5" × 38.4"	28.3" × 1.7" × 8.4"
	15 GAL	1 961615	1961588	BLUE	14.4" × 19.5" × 38.4"	13.9" × 1.7" × 8.4"
MIXED	23 GAL	1961622	1961590	BLUE	19.2" × 19.5" × 38.4"	18.7" × 1.7" × 8.4"
RECYCLING	33 GAL	1 961629	1961592	BLUE	24.0" × 19.5" × 38.4"	23.5" × 1.7" × 8.4"
	45 GAL	1961508	1961594	BLUE	28.8" × 19.5" × 38.4"	28.3" × 1.7" × 8.4"
	15 GAL	1961616	1961589	BLUE	14.4" × 19.5" × 38.4"	13.9" × 1.7" × 8.4"
PAPER	23 GAL	1961623	1961591	BLUE	19.2" × 19.5" × 38.4"	18.7" × 1.7" × 8.4"
PAPER	33 GAL	1961630	1961593	BLUE	24.0" × 19.5" × 38.4"	23.5" × 1.7" × 8.4"
	45 GAL	1961509	1961595	BLUE	28.8" × 19.5" × 38.4"	28.3" × 1.7" × 8.4"
	15 GAL	1961620	1961580	GREEN	14.4" × 19.5" × 38.4"	13.9" × 1.7" × 8.4"
ORGANIC	23 GAL	\$ 1961627	1961581	GREEN	19.2" × 19.5" × 38.4"	18.7" × 1.7" × 8.4"
WASTE	33 GAL	1 961506	1961582	GREEN	24.0" × 19.5" × 38.4"	23.5" × 1.7" × 8.4"
	45 GAL	1961683	1961583	GREEN	28.8" × 19.5" × 38.4"	28.3" × 1.7" × 8.4"
	15 GAL	1961596	1961596	YELLOW	14.4" × 19.5" × 38.4"	13.9" × 1.7" × 8.4"
CANC	23 GAL	1961597	1961597	YELLOW	19.2" × 19.5" × 38.4"	18.7" × 1.7" × 8.4"
CANS	33 GAL	1961598	1961598	YELLOW	24.0" × 19.5" × 38.4"	23.5" × 1.7" × 8.4"
	45 GAL	1961599	1961599	YELLOW	28.8" × 19.5" × 38.4"	28.3" × 1.7" × 8.4"

Top-selling item









Integrated plastic liners with venting channels enable easy lifting of liner bags to speed up waste removal.

WASTE STREAM	VOLUME	NO.	DESCRIPTION	COLOR	$L \times W \times H$
LANDFILL	15 GAL	2078967	SUSTAIN 15G LANDFILL BLA	BLACK/CHARCOAL	
MIXED RECYCLING	15 GAL	2078994	SUSTAIN 15G MXD RECYCLE BLU	BLACK/BLUE	16.5" × 20.9" × 39.4"
COMPOST	15 GAL	2078991	SUSTAIN 15G COMPOST GRN	BLACK/GREEN	
LANDFILL	23 GAL	2078988	SUSTAIN 23G LANDFILL BLA	BLACK/CHARCOAL	
MIXED RECYCLING	23 GAL	2078980	SUSTAIN 23G MXD RECYCLE BLU	BLACK/BLUE	20.5" × 20.9" × 39.4"
COMPOST	23 GAL	2078992	SUSTAIN 23G COMPOST GRN	BLACK/GREEN	















CHARCOAL



BLUE



GREEN







Lid is hinged and fastened to receptacle for easy waste removal.

Integrated rigid plastic liners help contain liquids.

Leg levelers provides stability on uneven surfaces.

STYLE	VOLUME	NO.	DESCRIPTION	COLOR	$L\times W\times H$
		FGSH12SSPL	SILHOUETTE HALF ROUNDS	STAINLESS STEEL	
HALF ROUNDS	12 GAL	FGSH12EPTBK	SILHOUETTE HALF ROUNDS	TEXTURED BLACK	8.8" × 17.6" × 32.5"
		⇔ FGSH12EPLSM	SILHOUETTE HALF ROUNDS	STARDUST SILVER METALLIC	
		FGSR14SSPL	SILHOUETTE SMALL RECTANGLE	STAINLESS STEEL	
SMALL RECTANGLE	13 GAL	FGSR14EPLTBK	SILHOUETTE SMALL RECTANGLE	TEXTURED BLACK	$19.4" \times 9.7" \times 30.3"$
		FGSR14EPLSM	SILHOUETTE SMALL RECTANGLE	STARDUST SILVER METALLIC	
		FGSC14SSPL	SILHOUETTE SMALL OPEN TOP SQUARE	STAINLESS STEEL	
SMALL OPEN TOP SQUARE	16 GAL €	FGSC14EPLTBK	SILHOUETTE SMALL OPEN TOP SQUARE	TEXTURED BLACK	14.7" × 14.7" × 30.3"
		♦ FGSC14EPLSM	SILHOUETTE SMALL OPEN TOP SQUARE	STARDUST SILVER METALLIC	
		FGSC18SSPL	SILHOUETTE MEDIUM OPEN TOP SQUARE	STAINLESS STEEL	
MEDIUM OPEN TOP SQUARE	20 GAL	FGSC18EPLTBK	SILHOUETTE MEDIUM OPEN TOP SQUARE	TEXTURED BLACK	$18.3" \times 18.3" \times 30.3"$
·		♦ FGSC18EPLSM	SILHOUETTE MEDIUM OPEN TOP SQUARE	STARDUST SILVER METALLIC	
		⇔ FGSR18SSPL	SILHOUETTE LARGE RECTANGLE	STAINLESS STEEL	
LARGE RECTANGLE	22.5 GAL	⇔ FGSR18EPLTBK	SILHOUETTE LARGE RECTANGLE	TEXTURED BLACK	$24.0" \times 12.0" \times 30.3"$
RECITATOLE		♦ FGSR18EPLSM	SILHOUETTE LARGE RECTANGLE	STARDUST SILVER METALLIC	
		FGSC22SSPL	SILHOUETTE LARGE OPEN TOP SQUARE	STAINLESS STEEL	
LARGE OPEN TOP SQUARE	40 GAL	FGSC22EPLTBK	SILHOUETTE LARGE OPEN TOP SQUARE	TEXTURED BLACK	21.7" × 21.7" × 30.3"
		FGSC22EPLSM	SILHOUETTE LARGE OPEN TOP SQUARE	STARDUST SILVER METALLIC	



FGSH12PLSM FGSC14EPLSM FGSC18EPLSM





FGSR18EPLTBK



















STYLE	VOLUME	NO.	DESCRIPTION	COLOR	L×W×H
SLIM	15 GAL	2147581	REFINE SLIM	STAINLESS STEEL	$18.2" \times 11.3" \times 25.6"$
ROUND TOP	16 GAL	2147583	REFINE ROUND TOP	STAINLESS STEEL	15.9" × 15.9" × 26.3"
ROUND TOP	24 GAL	2147584	REFINE ROUND TOP	STAINLESS STEEL	$17.7" \times 17.7" \times 29.6"$
HALF ROUND	16 GAL	2147550	REFINE HALF ROUND	STAINLESS STEEL	18.2" × 12.4" × 29.5"
HALF KOUND	21 GAL	2147582	REFINE HALF ROUND	STAINLESS STEEL	19.7" × 13.7" × 29.5"





STEEL





	WASTE STREAMS	VOLUME	NO.	DESCRIPTION	COLOR	$L \times W \times H$
	LANDFILL 23 GAL		2136963	ELEVATE CONTAINER LANDFILL	PEARL DARK GRAY	25.1" × 12.8" × 31.5"
			2136962	ELEVATE CONTAINER MIXED RECYCLING	PEARL DARK GRAY	23.1 × 12.8 × 31.3







VOLU	ΛE	NO.	COLOR				L	\times W \times H	
	•	→ FGS3ETBKPL → FGS3ETBKP	BLACK						
25 GAL		FGS3ETHBZPL	TEXTURE	D BRONZE			10 2"	× 18.3" × 35.	0"
25 GA		FGS3ETSMPLBK	STARDUS	T SILVER METALLIC			10.3	× 10.5 × 55.	U
		FGS3SSTSSPL	STAINLES	S STEEL					
		FGS55ETBKPL	BLACK						
51 GA	L	FGS55ETSMPLBK	STARDUS	T SILVER METALLIC			24.4"	\times 24.4" \times 36.	3"
		FGS55SSTSSPL	STAINLES	S STEEL					
					•	•	•		E
FGS3ETBKPL	FGS3ETHBZPL	FGS3ETSMPLBK	FGS55ETBKPL	FGS55SSTSSPL	BLACK	TEXTURED	STARDUST	STAINLESS	ADA COMPLIANT

SILVER

METALLIC

BRONZE

STEEL

Top-selling item







VOLUME	NO.	COLOR	$L \times W \times H$
		RED GLOSS	
4 GAL	FGST7EPLWH	SKY WHITE GLOSS	13.0" × 14.2" × 17.7"
	FGST7SSPL	STAINLESS STEEL	
		RED GLOSS	
6.5 GAL		SKY WHITE GLOSS	13.0" × 14.2" × 23.7"
	♦ FGST12SSPL	STAINLESS STEEL	
	FGST24EPLRD	RED GLOSS	
13 GAL		SKY WHITE GLOSS	15.6" × 16.5" × 30.6"
	♦ FGST24SSPL	STAINLESS STEEL	
	FGST40EPLRD	RED GLOSS	
25 GAL	FGST40EPLWH	SKY WHITE GLOSS	18.9" × 21.0" × 30.8"
	FGST40SSPL	STAINLESS STEEL	
★ Top-selling item	RED SKY WHITE STAINLESS GLOSS GLOSS STEEL	FM CSFM UL OSHA	

IMPRESSIONS™

Hands-free waste collection with fingerprint-resistant stainless steel and quiet, controlled lid closure.

FEATURES & BENEFITS

- Durable, commercial-grade foot pedal is tested to 300,000 step-cycles.
- Internal hinge design prevents wall damage.
- Rigid plastic liner included.



DESCRIPTION	VOLUME	NO.	COLOR	$L \times W \times H$
FRONT STEP	4 GAL	1901982	STAINLESS STEEL	15.6" × 11.9" × 15.7"
FRONT STEP		1901985	STAINLESS STEEL	
FRONT STEP WITH DUAL LINER	8 GAL	1901987	STAINLESS STEEL	16.8" × 12.8" × 21.9"
FRONT STEP		1901992	STAINLESS STEEL	
FRONT STEP WITH DUAL LINER	13 GAL	1901994	STAINLESS STEEL	18.1" × 13.7" × 28.7"
END STEP		1901993	STAINLESS STEEL	22.7" × 11.6" × 28.9"
FRONT STEP	FRONT STEP		STAINLESS STEEL	
FRONT STEP WITH DUAL LINER	24 GAL	1902001	STAINLESS STEEL	21.8" × 16.2" × 31.8"
END STEP]	1902000	STAINLESS STEEL	27.2" × 13.1" × 32.8"







OBRA





HALF ROUND

Sleek and functional design fits flush against walls to conserve space and reduce obstructions in high-traffic areas.

FEATURES & BENEFITS

- Bottom rim is designed to protect floors.
- Open Top design for easy waste disposal.
- Includes rigid plastic liner.



VOLUME	NO. DESCRIPTION COLOR		$L\times W\times H$		
	FGSO8SU20PLBK	ASH TOP	SOLID BLACK GLOSS	8.8" × 17.6" × 33.0"	
0.641	♦ FGSO8SSSPL	FLAT TOP	SOLID STAINLESS STEEL		
9 GAL	FGSO820PLBK	FLAT TOP	SOLID BLACK GLOSS	8.8" × 17.6" × 32.5"	
	FGSO820PLANT	FLAT TOP	SOLID ANTHRACITE METALLIC		
	♦ FGSH12EPLSM	OPEN TOP PERFORATED PANELS	PERFORATED STARDUST SILVER METALLIC		
	♦ FGSH12EPLTBK	OPEN TOP PERFORATED PANELS	PERFORATED TEXTURED BLACK	8.8" × 17.6" × 32.4"	
12 GAL	♦ FGSH12SSPL	OPEN TOP PERFORATED PANELS	PERFORATED STAINLESS STEEL		
	FGSO1220PLBK	OPEN TOP SOLID PANELS	SOLID BLACK GLOSS	0.01 17.01 22.51	
	FGSO12SSSPL	OPEN TOP SOLID PANELS	SOLID STAINLESS STEEL	8.8" × 17.6" × 32.5"	





STAINLESS







STARDUST SILVER STA

TEXTURED BLACK



CROWNE

Attractive contemporary design with a curved lid that prevents objects from being placed on top of the can, keeping a neater overall appearance.

FEATURES & BENEFITS

- Base of receptacle is designed to protect floors.
- Large opening for easy waste disposal.
- Includes rigid plastic liner.



VOLUME	NO.	DESCRIPTION	COLOR	$L \times W \times H$
30	FGAOT30SAPL	CROWNE OPEN TOP	SATIN ALUMINUM	20.0" × 20.0" × 31.1"
GAL	FGAOT30BKPL	CROWNE OPEN TOP	TEXTURED BLACK	20.0 × 20.0 × 31.1
SATIN	TEXTURED	ADA COMPLIANT		



ALUMINUM

BLACK



ATRIUM

Durable and corrosion-resistant containers that are designed to withstand everyday use.

- Exterior surfaces are polished for a smooth and blemish-free appearance.
- Designed to conceal and securely hold liner bags.



VOLUME	NO.	DESCRIPTION	COLOR	$L \times W \times H$
21 GAL	FGAOT35SAPL ¹	OPEN TOP	SATIN ALUMINUM	18.0" × 18.0" × 32.0"
35 GAL	FGAOT35SA ²	OPEN TOP	SATIN ALUMINUM	18.0 × 18.0 × 32.0
55 GAL	FGAOT62SAPL ¹	OPEN TOP	SATIN ALUMINUM	24.0" × 24.0" × 35.0"





¹ INCLUDES RIGID PLASTIC LINER | ²NO LINER INCLUDED

ROUND TOPS

Available with three unique lid styles, Round Tops have a sleek design that beautifully blends into any environment.

- Bottom rim is designed to protect floors.
- Push doors and open tops with galvanized liners comply with the following.



STYLE	VOLUME	NO.	COLOR	LINER	$L \times W \times H$
PUSH		FGR1536EGLBK*	BLACK GLOSS	GALV	15.0" × 15.0" × 35.8"
DOOR		FGR1536EPLBK	BLACK GLOSS	RESIN	15.0 × 15.0 × 35.8
DOME	15	FGR1536EOTGLBK*	BLACK GLOSS	GALV	15.0" × 15.0" × 33.8"
TOP	GAL	☆ FGR1536EOTPLBK	BLACK GLOSS	RESIN	15.0 × 15.0 × 33.8
OPEN		FGR32EGLBK	BLACK GLOSS	GALV	15.00 × 15.00 × 21.10
ТОР		FGR32SSSGL*	STAINLESS STEEL	GALV	15.0" × 15.0" × 31.1"



















METALLIC SERIES

With a compact shape, these containers are well suited to blend into any front-of-house space.

- Heavy-gauge steel provides lasting durability for years of reliable service.
- Protective vinyl trim is applied around the disposal opening.



VOLUME	NO.	DESCRIPTION	COLOR	$L \times W \times H$
12 GAL	FGSO16SSSGL	METALLIC FLAT TOP	STAINLESS	15.0" × 15.0" × 28.0"
15 GAL*	FGCC16SSSGL	METALLIC OPEN TOP	STEEL	15.0" × 15.0" × 27.9"











ECLIPSE

Simple, contemporary appearance with lasting durability.

FEATURES & BENEFITS

STAINLESS

STEEL

GLOSS

- Designed with a curved top to prevent the placement of objects on the top edge.

 • Includes leak-proof rigid plastic liner.



VOLUME	NO.	DESCRIPTION	COLOR	$L\times W\times H$
20.641	FGR2030EPLBK	ECLIPSE OPEN TOP	BLACK GLOSS	20.0" × 20.0" × 33.5"
30 GAL	FGR2030SSPL	ECLIPSE OPEN TOP	STAINLESS STEEL	20.0 × 20.0 × 33.3





MARSHAL CLASSIC®

Practical good looks combined with fire safety.

FEATURES & BENEFITS

- Includes retainer hardware for securing can liners.
- Textured finish minimizes the appearance of surface scratches.





8160880WHT 15 GAL

G816088BLA 15 GAL

CONTAINERS

VOLUME	NO.	DESCRIPTION	COLOR	$L \times W \times H$
15 GAL	FG816088BEIG	MARSHAL CONT	BEIGE	
	FG816088BLA	MARSHAL CONT	BLACK	15.3" × 15.3" × 36.5"
	FG816088BRN	MARSHAL CONT	BROWN	
25 GAL	FG817088BEIG	MARSHAL CONT	BEIGE	
	FG817088BLA	MARSHAL CONT	BLACK	18.0" × 18.0" × 42.0"
	FG817088BRN	MARSHAL CONT	BROWN	







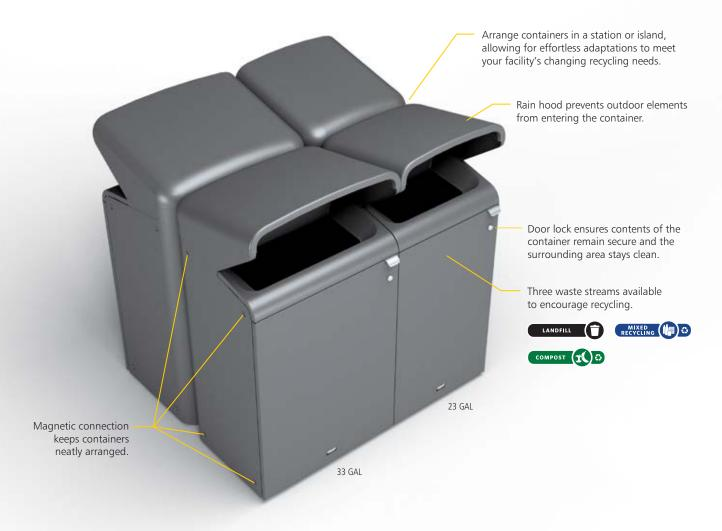




OPTIONAL RIGID LINERS

NO.	DESCRIPTION	diameter \times H
FG355000GRAY	RIGID LINER FOR FG816088 CONTAINERS	12.0" DIA × 27.2" H
FG355200GRAY	RIGID LINER FOR FG817088 CONTAINERS	14.5" DIA $ imes$ 30.1" H





WASTE					
STREAM	VOLUME	NO.	DESCRIPTION	COLOR	$L \times W \times H$
	15 GAL	2118719	CONFIGURE W/ RAIN HOOD 15 GAL LANDFILL	BLACK	$14.4" \times 18.5" \times 37.9"$
LANDFILL	23 GAL	2118721	CONFIGURE W/ RAIN HOOD 23 GAL LANDFILL	BLACK	$19.2" \times 18.5" \times 37.9"$
LANDFILL	33 GAL	2118710	CONFIGURE W/ RAIN HOOD 33 GAL LANDFILL	BLACK	$24.0" \times 18.5" \times 37.9"$
	45 GAL	2118688	CONFIGURE W/ RAIN HOOD 45 GAL LANDFILL	BLACK	28.8" × 18.5" × 37.9"
	15 GAL	2118684	CONFIGURE W/ RAIN HOOD 15 GAL MIXED RECYCLING	BLUE	$14.4" \times 18.5" \times 37.9"$
MIXED	23 GAL	2118703	CONFIGURE W/ RAIN HOOD 23 GAL MIXED RECYCLING	BLUE	19.2" × 18.5" × 37.9"
RECYCLING	33 GAL	2118713	CONFIGURE W/ RAIN HOOD 33 GAL MIXED RECYCLING	BLUE	$24.0" \times 18.5" \times 37.9"$
	45 GAL	2118687	CONFIGURE W/ RAIN HOOD 45 GAL MIXED RECYCLING	BLUE	$28.8" \times 18.5" \times 37.9"$
	15 GAL	2118712	CONFIGURE W/ RAIN HOOD 15 GAL COMPOST	GREEN	$14.4" \times 18.5" \times 37.9"$
COMPOST	23 GAL	2118711	CONFIGURE W/ RAIN HOOD 23 GAL COMPOST	GREEN	$19.2" \times 18.5" \times 37.9"$
COIVIFUST	33 GAL	2118690	CONFIGURE W/ RAIN HOOD 33 GAL COMPOST	GREEN	$24.0" \times 18.5" \times 37.9"$
	45 GAL	2118717	CONFIGURE W/ RAIN HOOD 45 GAL COMPOST	GREEN	$28.8" \times 18.5" \times 37.9"$





ASPEN

The Aspen container's stone panels help it naturally blend into any outdoor environment. The heavy-gauge steel construction is designed to withstand harsh weather conditions to provide years of reliable outdoor service.

FEATURES & BENEFITS

- Durable powder coat finish withstands severe weather and UV rays.
- Adjustable leg levelers create stability on uneven surfaces.
- Hinged lid style for easy waste removal.



VOLUME	NO.	DESCRIPTION	COLOR	$L \times W \times H$
38 GAL	FGR38HT201PL	HINGED TOP	TEXTURED BROWN TRIM WITH BROWN STONE PANELS	27 511 > 27 511 > 42 211
48 GAL	FGR48HT201PL	HINGED TOP	TEXTURED BROWN TRIM WITH BROWN STONE PANELS	27.5" × 27.5" × 42.3"


DIMENSION

Perforated steel panels with durable powder coat finish withstands severe weather and UV rays.

- Hinged lid style enables easy waste removal.
- Adjustable leg levelers create stability on uneven surfaces.



VOLUN	IE NO.	DESCRIPTION	COLOR	$L \times W \times H$
24 GA	L FGR18WU500PL	ASH TOP W/ WEATHER URN	BLACK W/	17.5" × 17.5" × 32.2"
29 GA	L FGR36HT500PL	DIMENSION HNGD TOP	ANTHRACITE METALLIC PERFORATED	21.0" × 21.0" × 42.0"
38 GA	L FGR38HT500PL	DIMENSION HNGD TOP		26.0" × 26.0" × 43.5"
48 GA	L FGR48HT500PL	00PL DIMENSION HNGD TOP	PANELS	26.0" × 26.0" × 43.5"



AMERICANA™

Rugged steel construction with multiple layers of powder coating ensure years of trouble-free outdoor use.



VOLUME	NO.	DESCRIPTION	COLOR	$L \times W \times H$
36 GAL	FGMT32PLBK	RND 36G WIDESLAT	BLACK	29.0" × 29.0" × 32.5"



LANDMARK SERIES®

Landmark Series containers are the ideal solution for high-volume outdoor waste collection. Choose the frame style, size and color.

FRAMES

VOLUME	NO.	DESCRIPTION	COLOR	$L \times W \times H$
35 GAL	FG397001BLA	LANDMARK DOME TOP FRAME W/ ASH TRAY	BLACK	26.011 × 26.011 × 40.011
35 GAL	FG397001SBLE	LANDMARK DOME TOP FRAME W/ ASH TRAY	SABLE	26.0" × 26.0" × 40.0"
50 GAL	FG397501BLA	LANDMARK DOME TOP FRAME W/ ASH TRAY	BLACK	26.0" × 26.0" × 46.5"
50 GAL	FG397501SBLE	LANDMARK DOME TOP FRAME W/ ASH TRAY	SABLE	20.0 × 20.0 × 40.5
35 GAL	FG397000BLA	LANDMARK DOME TOP FRAME	BLACK	26.0" × 26.0" × 40.0"
35 GAL	FG397000SBLE	LANDMARK DOME TOP FRAME	SABLE	20.0 × 20.0 × 40.0
50 GAL	FG397500BLA	LANDMARK DOME TOP FRAME	BLACK	26.0" × 26.0" × 46.5"
50 GAL	FG397500SBLE	LANDMARK DOME TOP FRAME	SABLE	20.0 × 20.0 × 40.5

SABLE



PANELS (SOLD SEPARATELY)

NO.	DESCRIPTION	CAPACITY
FG400300ROCK	LANDMARK SERIES® RIVER ROCK PANELS	35 GAL
FG400400ROCK	LANDMARK SERIES® RIVER ROCK PANELS	50 GAL



ROCK





LANDMARK SERIES®

STORE FRONT CONTAINER

Combine style with functionality to help make gas islands and storefronts appealing and efficient for outdoor use

FEATURES & BENEFITS

- Window washing kit available to integrate waste management and window washing.
- Display custom advertising with panel frame models.
- Includes rigid plastic liner.

CONTAINERS

VOLUME	NO.	DESCRIPTION	COLOR	$L \times W \times H$
2F.CAL	FG9W0200BLA	DOME TOP WITH PANEL FRAME	BLACK	24.0" × 24.0" × 31.0"
35 GAL	FG9W0300BLA	DOME TOP WITH PANEL FRAME	BLACK	24.0" × 24.0" × 43.0"







FG9W0200BLA FUNNEL TOP WITH PANEL FRAME

ACCESSORIES (SOLD SEPARATELY)

NO.	DESCRIPTION	COLOR	$L \times W \times H$
FG9W0400BLA	WINDOW WASH KIT	BLACK	6.2" × 16.2" × 30.0"

RANGER[®]

Designed for high-traffic areas with two lid opening options.

FEATURES & BENEFITS

- Permanently attached lid built with durable hinges.
- Optional weighted base for added stability and security.
- Metal retainers keep can liners securely in place and eliminate knot tying

CONTAINERS

STYLE	VOLUME	NO.	COLOR	$L\times W\times H$	
3 00000	35 GAL	FG843088BEIG ¹	BEIGE	21 511 × 21 511 × 4111	
2 DOORS		FG843088BLA ¹	BLACK	21.5" × 21.5" × 41"	
	- 45 GAL	FG917188BEIG ¹	BEIGE		
2 DOORS		45.641	FG917188BLA ¹	BLACK	24 8" × 24 8" × 41 5"
4 OPENINGS		FG917388BEIG	BEIGE	24.8 × 24.8 × 41.5	
		FG917388BLA	BLACK		
OPTIONAL WEIGHTED BASE	45-65 GAL	FG917700BLA	BLACK	24.5" × 24.5" × 6"	

OPTIONAL RIGID LINERS

NO.	DESCRIPTION	$L \times W \times H$
FG395800GRAY	LINER FOR 45 GAL CONTAINERS	19.5" × 19.5" × 27.6"
FG395800BEIG	LINER FOR 45 GAL CONTAINERS	19.5 × 19.5 × 27.0
FG395900GRAY	LINER FOR 65 GAL CONTAINERS	19 5" × 19 5" × 34 2"
FG395900BEIG	LINER FOR 45 GAL CONTAINERS	19.5 × 19.5 × 34.2
FG356600GRAY	LINER FOR 65 GAL CONTAINERS	16.2" × 16.2" × 28.5"













FG843088BEIG FG917388BLA



Large capacity, indoor/outdoor container built to withstand harsh weather and handling.

- Withstands extreme weather and handling.
- Hooded top available with and without doors.

VOLUME	NO.	DESCRIPTION	COLOR	$L \times W \times H$
	FG256V00BRN	HOODED TOP	BROWN	
	FG256V00RED	HOODED TOP	RED	26.6" × 23.0" × 13.0"
	FG256L00DBLUE	BOTTLES CANS HOODED TOP	BLUE	
56 GAL	FG256B00BRN	56 GAL BASE	BROWN	25.5" × 22.7" × 31.1"
50 GAL	FG256B000WHT	56 GAL BASE	OFF WHITE	25.5 × 22.7 × 31.1
	FG256K00GRAY	GLUTTON LINER	GRAY	23.2" × 20.2" × 29.0"















PLAZA®

Classic outdoor resin container with side opening door for "no lift" waste removal.

- Side-open doors reduce lifting and back strain
- Spring-loaded doors conceals contents, traps odors, and prevents pest intrusion
- Features a tray top for stacking 15" x 20" trays

STYLE	VOLUME	NO.	COLOR	$L \times W \times H$
	35 GAL	FG9P9000BLA	BLACK	21.4" × 20.3" × 41.1"
PLAZA CONTAINER	50 GAL	FG396400BEIG	BEIGE	
PLAZA CONTAINER	50 GAL	FG396400BLA	BLACK	24.7" × 25.2" × 42.1"
	50 GAL	FG396400DGRN	DARK GREEN	
PLAZA CONTAINER W/ ASH TOP	35 GAL	FG9P9100BLA	BLACK	21.4" × 20.3" × 41.1"
PLAZA CONTAINER W/ TRAY TOP	50 GAL	FG396300BEIG	BEIGE	24.7" × 25.2" × 43.0"
	50 GAL	FG396300BLA	BLACK	24.7 × 25.2 × 45.0
PLAZA RECYCLING CONTAINER	50 GAL	FG396873BLUE	BLUE	24.7" × 25.2" × 42.1"



FG9P900BEIG PLAZA CONTAINER



FG9P9100BLA PLAZA CONTAINER WITH ASH TOP



FG396300BEIG PLAZA CONTAINER WITH TRAY TOP



FG396873BLUE PLAZA RECYCLING CONTAINER















SMOKERS' POLE

Simple, space-saving solution for controlling smokers' waste.

NO.	DESCRIPTION	COLOR	$W \times H$
FGR1BK	SMOKERS' POLE	BLACK GLOSS	4.0" DIA × 12.9" × 42.3"
FGR1SM	SMOKERS' POLE	STARDUST SILVER METALLIC	4.0 DIA × 12.9 × 42.3









STARDUST SILVER METALLIC

GROUNDSKEEPER RECEPTACLES

Classic, all-weather solution holds large quantities of cigarette waste.

NO.	DESCRIPTION	COLOR	$L\times W\times H$	
FG257088BEIG	GROUNDSKEEPER	BEIGE	12.2" × 12.2" × 39.4"	
FG257088BLA	GROUNDSKEEPER	BLACK	12.2 × 12.2 × 39.4	
FG9W3000BLA	GROUNDSKEEPER TUSCAN STYLE	BLACK	12.01 12.01 20.21	
FG9W3000SSTON	GROUNDSKEEPER TUSCAN STYLE	SANDSTONE	13.0" × 13.0" × 38.3"	











BEIGE SANDSTONE

ALADDIN SMOKERS' STATION

Weather-resistant, fire-safe steel construction quickly extinguishes cigarettes.

NO.	DESCRIPTION	COLOR	$L \times W \times H$
FGR1639EHBZ	ALADDIN SMOKERS' STATION	HAMMERTONE BRONZE	15.8" × 15.8" × 37.8"
FGR1639EHGR	ALADDIN SMOKERS' STATION	HAMMERTONE CHARCOAL	15.8 × 15.8 × 37.8







BRONZE







METROPOLITAN SMOKERS' STATION

All-metal, high-capacity smokers' station.

APPROVED







SMOKERS STATION® WALL MOUNT

Mount directly to a wall or utilize the in-ground poles to effectively extinguish and collect cigarettes.

NO.	DESCRIPTION	COLOR	$W \times H$
FGR1012EBK	WALL-MOUNT URN	BLACK	10" × 12.5"







BLACK

STARDUST

SIIVFR METALLIC

INFINITY™ SMOKING MANAGEMENT

Sophisticated styling and all-metal construction for attractive and efficient smoking litter management.

NO.	DESCRIPTION	COLOR	$W \times H$
FG9W3100SSBLA	BASE-MOUNT SMOKING RECEPTACLE	STAINLESS STEEL/BLACK TOP	15.5" × 39.6"
FG9W3200SSBLA	WALL-MOUNT SMOKING RECEPTACLE	STAINLESS STEEL/BLACK TOP	11.6" × 18.0"
FG9W3300AGBRNZ	TRADITIONAL SMOKING RECEPTACLE	AGED BRONZE	13.0" × 39.0"
FG9W3300ATPWTR	TRADITIONAL SMOKING RECEPTACLE	ANTIQUE PEWTER	13.0" × 39.0"
FG9W3300BLA	TRADITIONAL SMOKING RECEPTACLE	BLACK	13.0" × 39.0"
FG9W3400AGBRNZ	ULTRA-HIGH-CAPACITY SMOKING RECEPTACLE	AGED BRONZE	15.5" × 41.5"
FG9W3400BLA	ULTRA-HIGH-CAPACITY SMOKING RECEPTACLE	BLACK	15.5" × 41.5"







BRONZE



PEWTER





CSFM



TOP-SELLING ITEMS REFERENCE GUIDE

The following items are best sellers within the Decorative Refuse category:

CONTAINERS

PRODUCT LINE	NO.	DESCRIPTION	REFERENCE PAGE #
	1961614	15 GAL CONFIGURE LANDFILL	
	1961615	15 GAL CONFIGURE MIXED RECYCLING	
CONFIGURE™	1961620	15 GAL CONFIGURE COMPOST	
	1961621	23 GAL CONFIGURE LANDFILL	
	1961622	23 GAL CONFIGURE MIXED RECYCLING	6
	1961627	23 GAL CONFIGURE COMPOST	
1 2 2 2	1961628	33 GAL CONFIGURE LANDFILL	
	1961629	33 GAL CONFIGURE MIXED RECYCLING	
	1961506	33 GAL CONFIGURE COMPOST	
SILHOUETTES	FGSC14EPLSM	16 GAL SILHOUETTE SMALL OPEN TOP SQUARE	
	FGSC18EPLSM	20 GAL SILHOUETTE MEDIUM OPEN TOP SQUARE	
1000	FGSR18EPLTBK	22.5 GAL SILHOUETTE LARGE RECTANGLE	10
	FGSR18SSPL	22.5 GAL SILHOUETTE LARGE RECTANGLE	
3 -	FGSR18EPLSM	22.5 GAL SILHOUETTE LARGE RECTANGLE	
CLASSICS	FGS3ETBKPL	25 GAL CLASSICS BLACK	
	FGS3ETSMPLBK	25 GAL CLASSICS STARDUST SILVER METALLIC	16
	FGS55ETBKPL	51 GAL CLASSICS BLACK	
DEFENDERS ®	FGST7EPLRD	4 GAL DEFENDERS RED GLOSS	
	FGST12SSPL	6.5 GAL DEFENDERS STAINLESS STEEL	
	FGST12EPLWH	6.5 GAL DEFENDERS SKY WHITE GLOSS	18
	FGST12EPLRD	6.5 GAL DEFENDERS RED GLOSS	10
	FGST24SSPL	13 GAL DEFENDERS STAINLESS STEEL	
	FGST24EPLWH	13 GAL DEFENDERS SKY WHITE GLOSS	
HALF ROUNDS	FGSO8SSSPL	9 GAL HALF ROUND FLAT TOP	
	FGSO12SSSPL	12 GAL HALF ROUND OPEN TOP SOLID PANELS	21
	FGSH12EPLSM	12 GAL HALF ROUND OPEN TOP PERFORATED PANELS	21
	FGSH12EPLTBK	12 GAL HALF ROUND OPEN TOP PERFORATED PANELS	
ROUND TOPS			
	FGR1536EOTPLBK	15 GAL ROUND TOPS DOME TOP	24
			•



